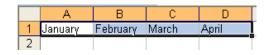


Text orientation in cells

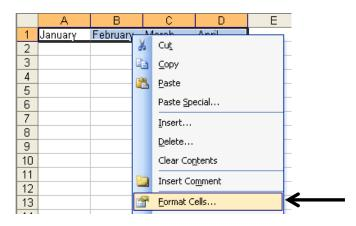
Microsoft Excel 2003

You can change both vertical and horizontal alignment as well as the orientation of the text inside the cell.

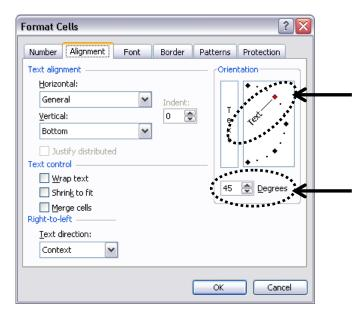
1. Select cells to be applied text orientation.



2. RIGHT click on the highlighted cells > Format Cells



3. Move text orientation bar with your mouse or manually type the degrees > Click OK



4. Done!

	A	В	С	D
1	January	400ruart	Marol	ACI
2				