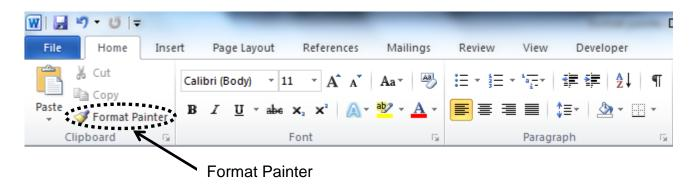


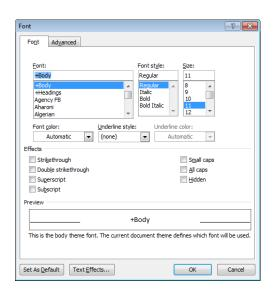
Format painter

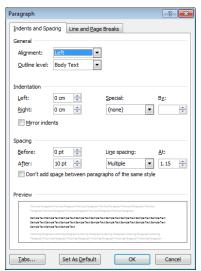
Microsoft Word

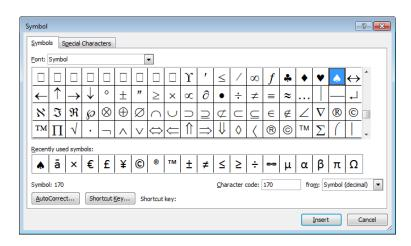
Format painter is the one of the best tools available in Microsoft Office! It copies the format. It is extremely effective if you have a large amount to formatting to do as it saves time.

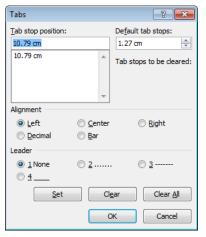


Format Painter copies all of the following formats and styles.

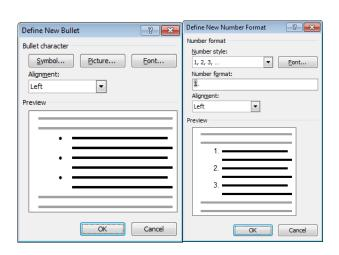










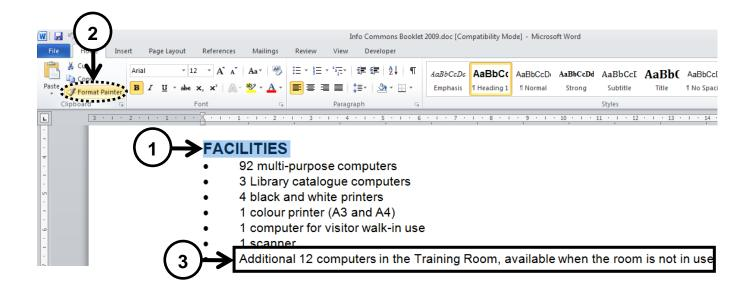




To copy the format once

- 1. Highlight text that you wish to copy the formatting from
- 2. Click the Format Painter
- 3. Select text to be applied the format

(The mouse pointer will change to an "I beam" pointer and a brush icon appears.)



To copy the same format more than once

- 1. **Double-click** on the Format Painter icon (it will remain active until you turn it off.)
- 2. Highlight text to be applied the format
- 3. When you finish, click the Format Painter icon or press the Escape key on the key board.

